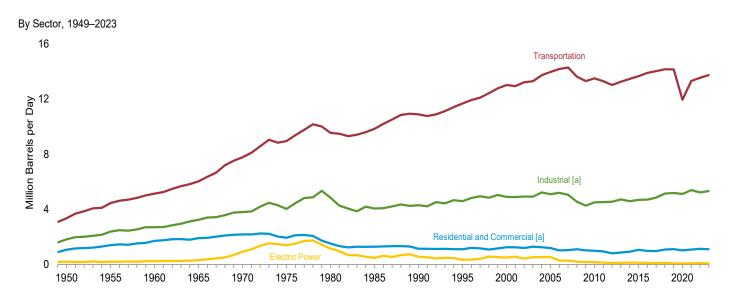
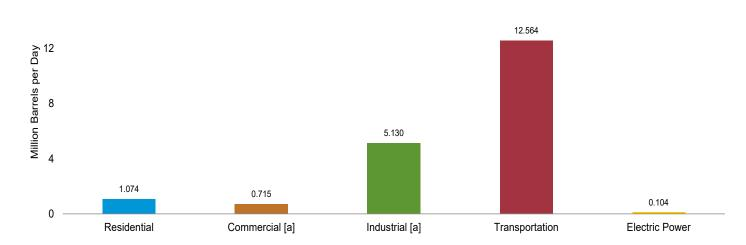
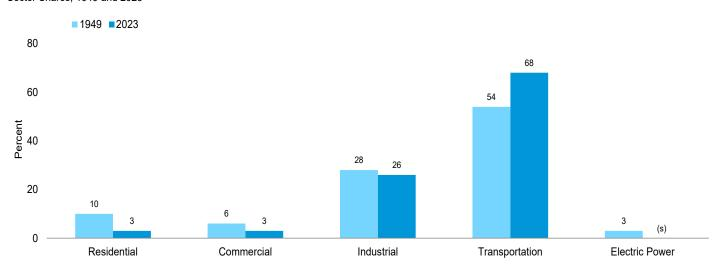
Figure 3.7 Petroleum Consumption by Sector





16





Sector Shares, 1949 and 2023

[a] Includes combined-heat-and-power plants and a small number of electricityonly plants.

(s)=Less than 0.5 percent.

Web Page: http://www.eia.gov/totalenergy/data/monthly/#petroleum. Sources: Tables 3.7a–3.7c.